

CST Scores English Language Arts



CST Scores Social Studies

100% 90%

80%

70%

60%

50%

40%

30%

20%

10%

0%

A

P

B

BB 24%

FBB

ALL 9th

9%

22%

36% 27%

9%

6%

25%

33%

9%

10th

0%

0% 22%

0%

0%

0% 10%

11th

6%

45%

17%

12th

15%

18%

38%

22% 29%

6%

male

11%

18%

37%

6% 12%

female

6%

27%

36%

19%

AVID

13%

36%

37%

12%

1%

IEP

0% 9%

0%

14%

50%

36%

LEP

22% 67%

36%

24%

9% 0%

Gifted

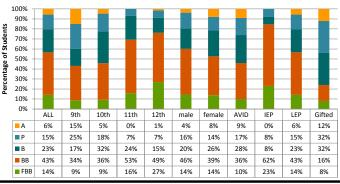
13%

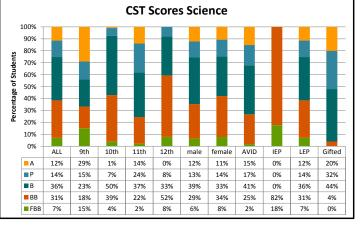
20%

0%

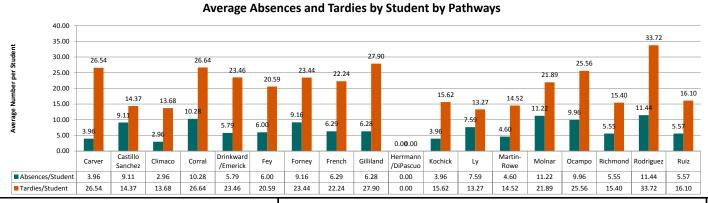
Percentage of Student:

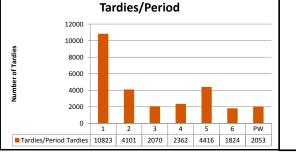
**CST Scores Math** 











Period Absences and Tardies by Student by Grading Period

